Signet 2760 DryLoc® pH/ORP Preamplifier

3-2760.090 Rev. G 04/11 English



SAFETY INSTRUCTIONS

- 1. Depressurize and vent system prior to installation or removal.
- 2. Confirm chemical compatibility before use.
- 3. Do not exceed maximum temperature/pressure specifications.
- 4. Wear safety goggles or faceshield during installation/service.
- 5. Do not alter product construction.
- When using chemicals or solvents care should be taken and appropriate eye, face, hand, body, and/or respiratory protection should be used.



Description

The Signet 2760 pH/ORP Preamplifiers with DryLoc® connectors are part of Signet's growing line of sensors for industrial fluid measurement and control.

There are two styles of Preampliers, and each is available with NPT or ISO threads at the cable outlet. They all connect to four different families of pH and ORP electrodes to supply an amplified mV (analog) signal to Signet instruments.

The 2760 family also offers a set of connectors to link the same electrodes to third-party equipment that require a direct millivolt signal for pH measurement without amplification.

Technical Data

General

Compatible Electrodes:

Signet DryLoc Electrodes: 2724-2726, 2756-WTx - 2757-WTx,

2764-2767, 2774-2777

Compatible Instruments:

Preamplifier models to Signet 5700, 8750:

2760-1, -2, -11, -21

Connector models to non-Signet products:

2760-3, -4, -31, -41

Response Time (includes response time of electrodes):

pH: < 6 sec. for 95% of changeORP: application dependent

Temperature, τ: 20 sec.

Electrical (2760-1, -2,-11, -21 Preamplifiers)

Maximum Offset: ± 7 mV
 Input Impedance, Z: > 10¹¹ Ω
 Supply Voltage (V+ to V–): 6 to 12 VDC
 Current consumption: < 1 mA

Environmental

Enclosure Rating: 2760-1, -2, -3, -4: NEMA 6P/IP68

2760-11, -21, -31, -41: NEMA 4 with electrode and watertight conduit and/or extension pipe

connected

Materials:

Submersible versions: CPVC (Gray)
 In-Line versions: PBT (Yellow)

Cable: 4.6 m (15 ft) 6-conductor w/shield,

22 AWG

Maximum cable: 122 m (400 ft) Shipping Weight: 0.64 kg (1.41 lb)

Operating Temperature: 0 °C to 85 °C (32 °F to 185 °F)
Storage Temperature: -20 °C to 85 °C (-4 °F to 185 °F)
Relative Humidity: 0 to 95%, non-condensing (without electrode connected)

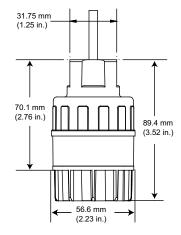
Standards and Approvals

Manufactured under ISO 9001 and ISO 14001

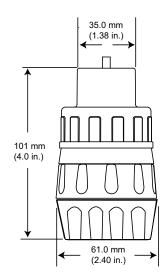
China RoHS (Go to www.gfsignet.com for details)

Dimensions

3-2760-1 Preamplifier, Submersible, NPT 3-2760-2 Preamplifier, Submersible, ISO 3-2760-3 Connector, Submersible, NPT 3-2760-4 Connector, Submersible, ISO



3-2760-11 Preamplifier, In-line, NPT 3-2760-21 Preamplifier, In-line, ISO 3-2760-31 Connector, In-line, NPT 3-2760-41 Connector, In-line, ISO



In-line Assembly and Installation

2760 In-Line models used with 2724-2726 series electrodes:

- 1. The 2724-2726 can use a Signet installation fitting. Electrodes are sealed by the O-ring when it is installed into a Signet installation fitting.

 Lubricate O-rings
- The lower threaded nut is required to attach the electrode to the installation fitting when using a Signet fitting.



HAND-TIGHTEN THE THREADED NUT ONTO THE INSTALLATION FITTING. DO NOT USE TOOLS! DO NOT USE THREAD SEALANT OR LUBRICANTS ON THE FITTING THREADS OR THE SENSOR CAP.

- 3. Lubricate O-rings with a non-petroleum based, viscous lubricant (grease) compatible with the system.
- Seat the 2760 DryLoc connector onto the top of the electrode.
 Open the DryLoc connector by turning the upper locking ring ¼-turn clockwise.
- 5. Turn the locking ring ¼-turn counter-clockwise to lock the preamplifier in place. The mechanism will "click" when it is locked. When fully assembled the 2760 will stand about 100 mm (4 in.) above the installation fitting.

2760 In-Line models used with 2724-2726, 2764-2767 or 2774-2777 series electrodes:

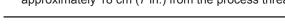
BEFORE YOU START:

2764-2767: Install a 1 in. NPT pipe tee into the process line. 2774-2777 and 2724-2726: Install a $\frac{3}{4}$ -in. reducing tee into the process line.

 Wrap the process threads on the electrode with an appropriate sealant (example: PTFE tape) to create a water-tight connection. HAND-TIGHTEN the electrode into the installation fitting. DO NOT USE TOOLS!

NOTE: The lower threaded nut may be dropped onto the top of the electrode or it may be discarded. It is not used with these electrodes.

- 2. Lubricate O-rings with a non-petroleum based, viscous lubricant (grease) compatible with the system.
- Seat the 2760 DryLoc connector onto the top of the electrode.
 Open the DryLoc connector by turning the upper locking ring ½-turn clockwise.
- 4. Turn the locking ring ¼-turn counter-clockwise to lock the preamplifier in place. The mechanism will "click" when it is locked. When the 2760 Preamplifier is fully assembled with one of the threaded electrodes (276X and 277X models) it will stand approximately 18 cm (7 in.) from the process threads to the top of the preamplifier.



2760 Submersible models used as in-line system:

The Submersible 2760 design can also be used in-line when using the 2724-2764, 2764-2767 series or the 2774-2777 series electrodes.

BEFORE YOU START:

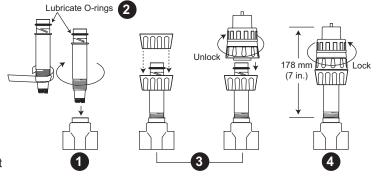
2764-2767: Install a 1 in. NPT pipe tee in the process line. 2774-2777 and 2724-2726: Install a $\frac{3}{4}$ -in. reducing tee in the process line. **DO NOT** install in a $\frac{3}{4}$ -inch tee or probe will be damaged.

- Wrap the process threads on the electrode with an appropriate sealant (example: PTFE tape) to create a watertight connection.
- 2. Lubricate O-rings with a non-petroleum based, viscous lubricant (grease) compatible with the system.
- 3. Remove the threaded nut from the preamplifier and place it around the electrode from the bottom as illustrated.
- 4. HAND-TIGHTEN the electrode into the installation fitting. DO NOT USE TOOLS!
- 5. Seat the 2760 DryLoc connector onto the top of the electrode.
- 6. Lift the threaded nut up and thread it hand-tight onto the preamplifier.
 When the 2760 Preamplifier is fully assembled with one of the threaded electrodes (276X and 277X models) it will stand approximately 18 cm (7 in.) from the process threads to the top of the preamplifier.

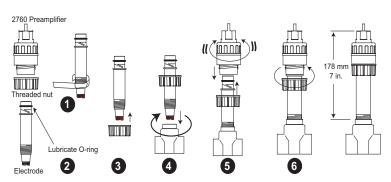


If the preamplifier cable must be extended beyond the standard 15 ft that is supplied with the 2760, use a junction box to terminate
the wires

Note: Do not extend the 2760 cable more than 120 m (400 ft).



100 mn



Wet-Tap Assembly and Installation

The 2760 DryLoc Preamplifier can be used to connect Signet 3719 Wet-Tap electrodes to a pH or ORP instrument.

1. Select the process fitting.

- Select a low profile installation saddle (customer-supplied) with a 1½ in. or 2 in. outlet (depending on 3719 model ordered).
- The 3719 is available with NPT or ISO thread options.
- The 3719 can also be adapted to fit into tee fittings. Refer to the 3719 pH Wet-Tap instructions for detailed information.

2. Install the Wet-Tap and the electrode.

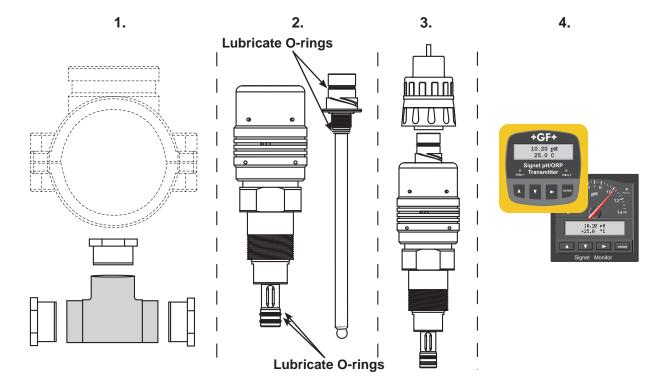
Install the 3719 into the fitting, then insert the electrode into the assembly.

3. Attach the preamplifier to the electrode.

Attach the 3-2760-11 or -21 Preamplifier to the DryLoc fitting at the top of the electrode.

4. Connect the 2760 Preamplifier to the instrument.

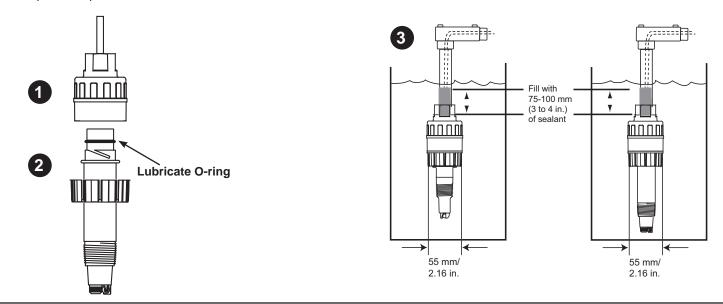
• The 2760 Preamplifier signal can be routed to any 5700 or 8750 pH/ORP instrument (see Pg. 5).



2760 Submersible Sensor Assembly and Installation

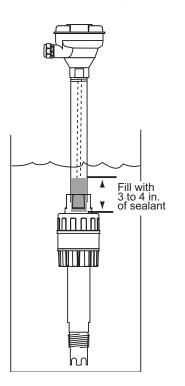
The submersible 2760 can be installed in a tank or vessel if conditions are within pressure and temperature specifications. The 2760 is able to withstand fluid temperatures up to 85 °C, but the electrode tolerances vary. Check the specifications of each component before installation.

- 1. Insert any DryLoc electrode into base of the 2760. Lubricate O-rings with a non-petroleum based, viscous lubricant (grease) compatible with the system.
- 2. Thread retaining cap over electrode and hand-tighten onto 2760.
 - · Keep the DryLoc electrical interconnection between electrode and preamplifier dry and clean at all times.
- 3. Attach ³/₄ in. watertight pipe to the top of the 2760. Secure the threaded connection to prevent any leakage.
 - Fill the lower 75-100 mm (3 to 4 in.) of conduit or extension pipe with a flexible sealant such as silicone to prevent liquid accumulation on the back seal of the 2760.

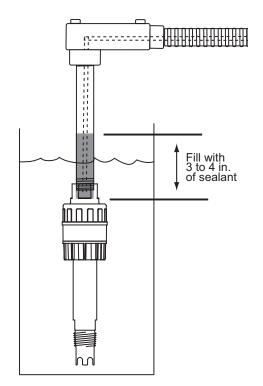


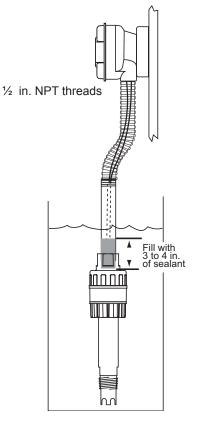
Use standard installation hardware to connect the submersible 2760 directly to external equipment.

The 8052-1 NPT Mount Junction box connects to ³/₄ in. pipe or conduit and provides convenient wiring termination.



The 8050-1 Universal Mount junction box mounts flat onto a wall or can be strapped to a post or pipe.





Wiring to Signet Instruments

Any of these electrodes can be connected to the Signet ProPoint and ProcessPro pH instruments using the 3-2760-1(X) or -2(X) Preamplifiers.

Wiring diagrams illustrate the actual terminals on these products for convenience.

Signet 8750-X
ProcessPro pH/ORP Transmitter

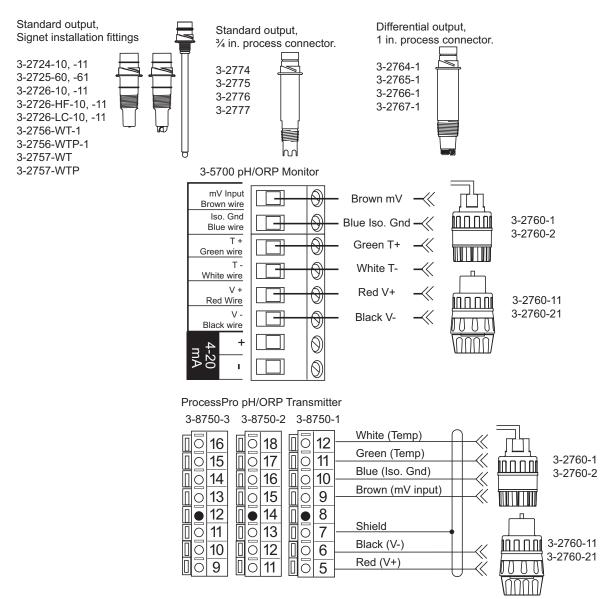
Signet pH/ORP
Relay 1
Transmitter

Relay 2

10.20 pH
25.0 C
Signet pH/ORP
Transmitter

Relay 1
19.28 FH
+25.0 °C
Signet Monitor

Signet 5700 ProPoint pH/ORP Monitor

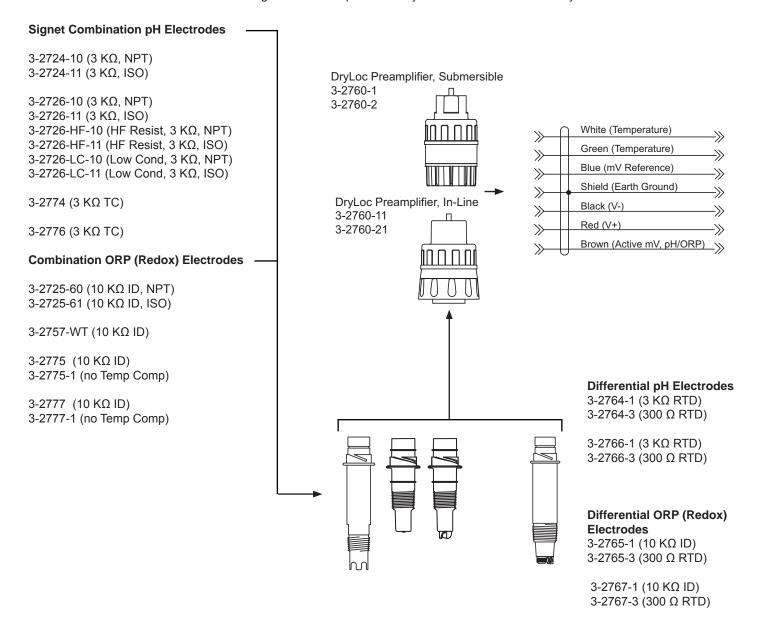


Connect this terminal
to Earth GND to reduce electrical interference.

Wiring from 2760 DryLoc Preamplifier to Other Manufacturer's Equipment

The 2760-1/-2 Preamplifier and electrode options may be used with third party equipment if the equipment can process the AMPLIFIED mV signal for pH and is compatible with one of the temperature compensation options. (3 K Ω , PT1000, or 300 Ω).

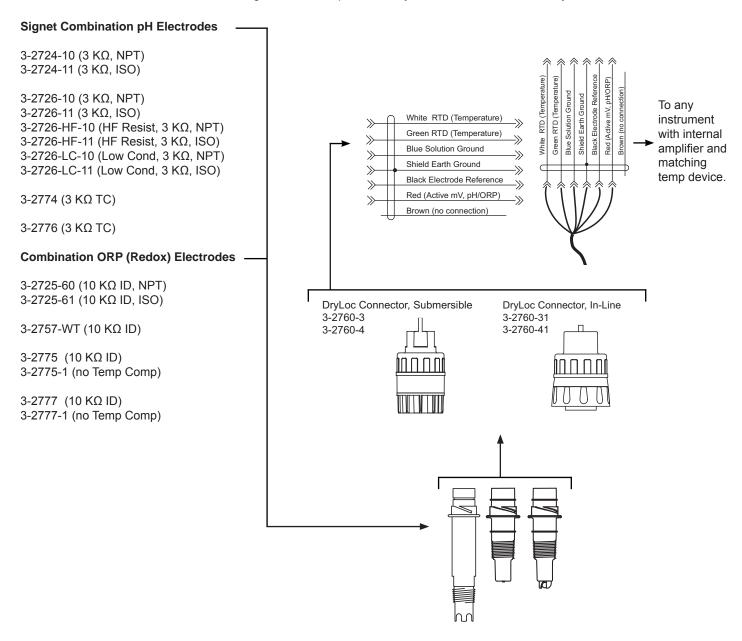
Refer to the manufacturer's manual for wiring details. Other products may use different terms to identify the function of each conductor.



Wiring from 2760 DryLoc Connectors to Other Manufacturer's Equipment

The 2760-3/4 Connectors can be used to interface other manufacturer's instruments to these Signet DryLoc pH and ORP electrodes. The instrument must be able to process a UNAMPLIFIED mV signal from the pH or ORP electrode. Several different temperature devices are available.

Refer to the manufacturer's manual for wiring details. Other products may use different terms to identify the function of each conductor.



Ordering Information

Ordering information		
Mfr. Part No.	Code	Description
3-2760-1	159 000 939	Submersible Preamplifier with ¾ in. NPT threads and 4.6 m (15 ft) cable
3-2760-2	159 000 940	Submersible Preamplifier with 3/4 in. ISO 7/1R threads and 4.6 m (15 ft) cable
3-2760-3	159 000 941	Submersible Connector with 4.6 m (15 ft) cable and 3/4 in. NPT threads
3-2760-4	159 000 942	Submersible Connector with 4.6 m (15 ft) cable and ISO 7/1R ¾ in. threads
450 044 055		
3-2760-11	159 001 367	In-line Preamplifier with ¾ in. NPT threads and 4.6 m (15 ft) cable
3-2760-21	159 001 368	In-line Preamplifier with ¾ in. ISO 7/1R threads and 4.6 m (15 ft) cable
3-2760-31	159 001 369	In-line Connector with 4.6 m (15 ft) cable and ¾ in. NPT threads
3-2760-41	159 001 370	In-line Connector with 4.6 m (15 ft) cable and ISO 7/1R ¾ thread
Accessories and Replacement Parts		
Calibration Tools		
3-2759	159 000 762	pH/ORP System Tester (adapter cable sold separately)
3-2759.391	159 000 764	2759 Adapter Cable for use w/2760 DryLoc Preamplifier
3-0700.390	198 864 403	pH Buffer Kit (1 each 4, 7, 10 pH buffer in powder form, makes 50 mL)
5523-0624	159 000 636	Cable, 6 conductor, 24 AWG shielded
3822-7004	159 001 581	pH 4.01 buffer solution, 1 pint (473 ml) bottle
3822-7007	159 001 582	pH 7.00 buffer solution, 1 pint (473 ml) bottle
3822-7010	159 001 583	pH 10.00 buffer solution, 1 pint (473 ml) bottle
3822-7115	159 001 606	20 gram bottle Quinhydrone for ORP calibration
3-2700.395	159 001 605	Calibration kit: included 3 Polypropylene cups, box as cup stand, 1 pint pH 4.01,
		1 pint pH 7.00
Special Request		NIST Traceable Certificate
Electrodes		
DryLoc pH Electrodes		
3-2724-10	159 001 547	Combo flat pH Electrode, 3 KΩ RTD, ¾ in. NPT or Signet fittings
3-2724-11	159 001 548	Combo flat pH Electrode, 3 KΩ RTD, ISO 7/1 R¾ or Signet fittings
0 2/2 :	100 00 1 0 10	Combo nat pri Eloctroad, o raz rerb, roo 77 respectively
3-2726-10	159 001 555	Combo bulb pH Electrode, 3 KΩ RTD, ¾ in. NPT or Signet fittings
3-2726-11	159 001 556	Combo bulb pH Electrode, 3 K Ω RTD, ISO 7/1 R 3 4 or Signet fittings
3-2726-HF-10	159 001 551	Combo bulb pH Electrode, 3 K Ω RTD, HF resistant, $\frac{3}{4}$ in. NPT or Signet fittings
3-2726-HF-11		Combo bulb pH Electrode, 3 K Ω RTD, HF resistant, 1SO 7/1 R $\frac{3}{4}$ or Signet fittings
	159 001 552	
3-2726-LC-10	159 001 559	Combo bulb pH Electrode, 3 KΩ RTD, Low conductivity, ¾ in. NPT or Signet fittings
3-2726-LC-11	159 001 560	Combo bulb pH Electrode, 3 K Ω RTD, Low conduct., ISO 7/1 R $\%$ or Signet fittings
0.0704.4	450,000,040	D'' C' L LLEL L L OKO DED A' NEE
3-2764-1	159 000 943	Differential pH Electrode, 3 KΩ RTD, 1 in. NPT process connection
3-2764-3	159 000 945	Differential pH Electrode, 300 Ω RTD, 1 in. NPT process connection
3-2766-1	159 000 949	Differential pH Electrode, 3 K Ω RTD, 1 in. NPT process connection
3-2766-3	159 000 951	Differential pH Electrode, 300 Ω RTD, 1 in. NPT process connection
3-2774	159 000 955	Combo flat pH Electrode, 3 KΩ RTD, ¾ in. NPT process connection
3-2776	159 000 959	Combo flat pH Electrode, 3 KΩ RTD, ¾ in. NPT process connection
DryLoc ORP (Redox) Electrodes		
3-2725-60	159 001 561	Flat ORP Electrode, 10KΩ ID, ¾ in. NPT or Signet installation fittings
3-2725-61	159 001 562	Flat ORP Electrode, 10KΩ ID, ¾ in. ISO 7/1 R¾ or Signet installation fittings
		3
3-2765-1	159 000 946	Differential ORP (Redox) Electrode, 10 KΩ ID, 1 in. NPT process connection
3-2765-3	159 000 948	Differential ORP (Redox) Electrode, 300 Ω RTD, 1 in. NPT process connection
2 2. 00 0	.00 000 010	= 1 State of the fitted only electrode, obe 12 ft 12, ft ill. ft if process confidential
3-2767-1	159 000 952	Differential ORP (Redox) Electrode, 10 KΩ ID, 1 in. NPT process connection
3-2767-3	159 000 954	Differential ORP (Redox) Electrode, 300 Ω TC, 1 in. NPT process connection
2.2775	150,000,057	Combo flet ODD (Doday) Fleetrade 40 KO ID 3/ in NDT
3-2775	159 000 957	Combo flat ORP (Redox) Electrode, 10 KΩ ID, ¾ in. NPT process connection
3-2775-1	159 000 958	Combo flat ORP (Redox) Electrode, no Temp, ¾ in. NPT process connection
450 000 004		
3-2777	159 000 961	Combo bulb ORP (Redox) Electrode, 10 KΩ ID, ¾ in. NPT process connection
3-2777-1	159 000 962	Combo bulb ORP (Redox) Electrode, no Temp, ¾ in. NPT process connection

+GF+

Georg Fischer Signet LLC, 3401 Aerojet Avenue, El Monte, CA 91731-2882 U.S.A. • Tel. (626) 571-2770 • Fax (626) 573-2057 For Worldwide Sales and Service, visit our website: www.gfsignet.com • Or call (in the U.S.): (800) 854-4090 For the most up-to-date information, please refer to our website at www.gfsignet.com